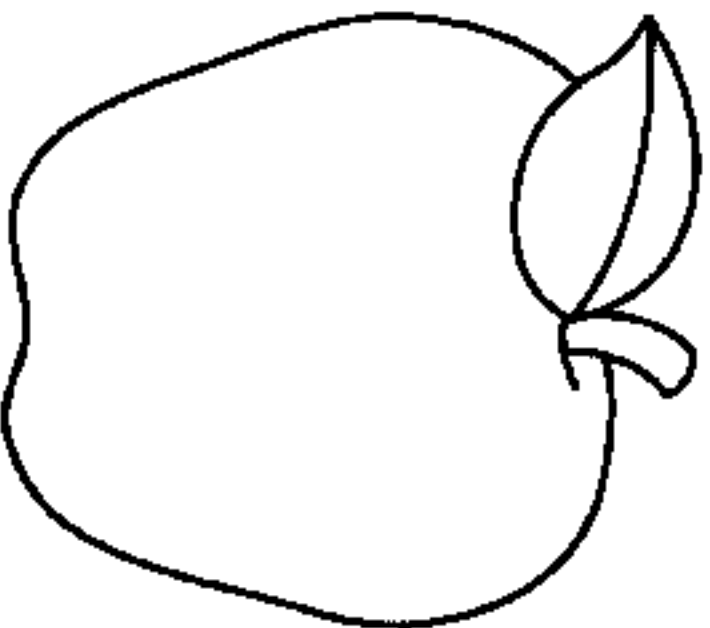
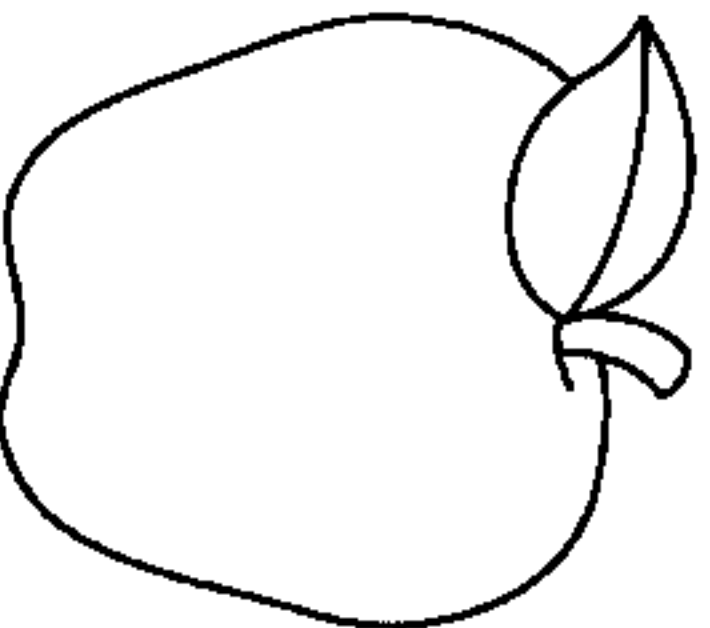



red




green




yellow




red




green




yellow




red




green




yellow




red




green




yellow



red




green



yellow

Apple Pony Bead Sorting



Instructions: Print apple mat on cardstock paper and laminate. You will need to have red ... green ... and yellow pony beads. Place pony beads in a bowl and have children sort the beads by putting the beads on the same color apple. You can extend this activity by having children count and graph the number of pony beads on each color apple.