
All About Me

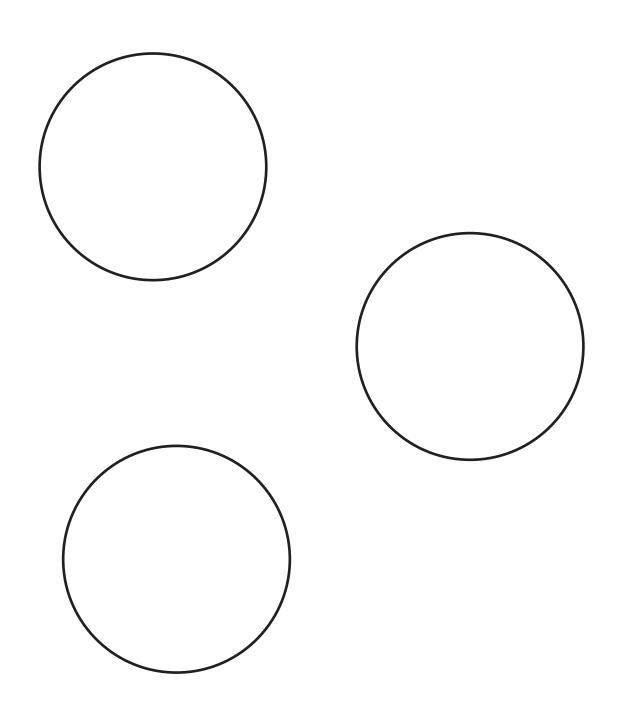


My name is ...

This is my picture ...

This is my handprint ...

My favorite colors ...



I know these letters ...

I know these letters ...

(uppercase)

I know these letters ...

(lowercase)

I know these numbers ...


I know these shapes ...


I know these colors ...


This is my family ...


My favorite foods ...

My favorite animals ...





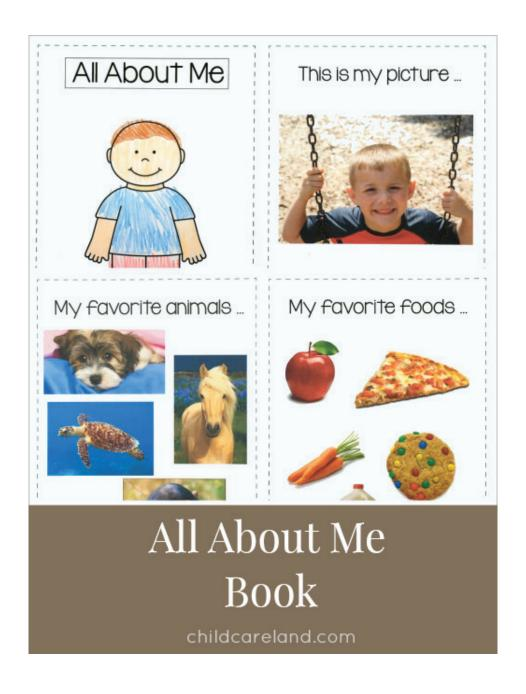




D E C B A G H I F K R S Q Z

C d

All About Me Book



Instructions: print pages out and have the children work on the pages one by one. We do this project over the course of a week. After book has been completed assemble the book and either staple or bind togeter.

Cover page: child colors person to look like them

My name Is: write and decorate name

This is my picture: glue picture of child

This Is my handprint: trace around and color or paint and press

My favorite colors: color in the three circles

I know these letters: cut and glue letters child can identify

I know these numbers: cut and glue numbers child can identify

I know these shapes: cut and glue shapes child can identify

I know these colors: cut and glue colors child can identify

This is my family: draw and color a picture of family

My favorite foods: cut and glue images (magazine or internet search)

My favorite animals: cut and glue images (magazine or internet search)